

KEY FEATURES

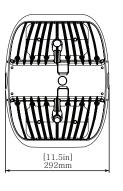
- Designed for a wide range of hazardous location applications
- Wide range of optical distribution patterns for superior lighting quality
- Field serviceable LED light engines, power supply, and components
- Approved for through-wiring of several units on a single circuit
- Optimized thermal management of electronics for longevity
- Built-in junction area for simplified termination
- 8 mounting options for installation flexibility



TECHNICAL SPECIFICATIONS / MAXIMUM RATINGS

HOUSING	Copper free aluminium and polycarbonate lens		
MOUNTING	See pages 3 and 4 for MOUNTING OPTIONS		
INPUT VOLTAGE	AC: 120-277VAC (50/60 Hz) HV: 347VAC±10%VAC (50/60 Hz)		
POWER (TYP)	MR3: AC - 30W HV - 35W MR6: AC - 60W HV - 69W		
CURRENT (TYP)	MR3: AC - 0.25A@120 VAC HV - 0.10A@347 VAC MR6: AC - 0.50A@120 VAC HV - 0.20A@347 VAC		
CONNECTIONS	3x 3/4" NPT entries		
DIMMING	0-10V Dimmable, Class 1 wiring See CHART on page 2		
TEMPERATURE RANGE	-40°C to +55°C (Case ~20°C above ambient)		
CERTIFICATIONS	Certified to UL 844, UL 1598, UL 1598A & UL 8750; CSA C22.2 No. 137, CSA C22.2 No. 250.0 & CSA C22.2 No. 250.13; Class I, Division 2, Groups ABCD, T4; Class II, Division 2, Groups FG, T4A; Class III; Class I, Zone 2, Groups IIC; Zone 22		
INGRESS PROTECTION	IP66/67 Suitable for wet locations		
COLOUR TEMP RANGE	50 : 5000K Special Order : 2700-6500K		
CRI VALUE (MIN)	50 : 70		
TOTAL LUMENS	See CHART on page 2		
LUMEN MAINTENANCE	LM-80 > 60,000 hrs		
WEIGHT	4.6 kg 10.4 lbs		

DIMENSIONS



¢	[14.5in] 369mm	>

WARRANTY

[2.5in] 63mm


Five (5) year limited warranty to the original purchaser. The warranty covers defects in materials and workmanship under normal use and service.

For additional information see: https://nemalux.com/legal

* The ambient temperature during lifetime, lumen and chromaticity deter	mination is $25^{\circ} C \pm 1^{\circ} C$.
---	--

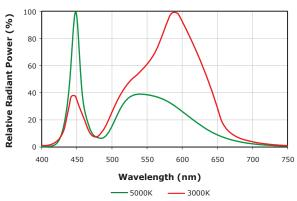


OPTIC OPTIONS

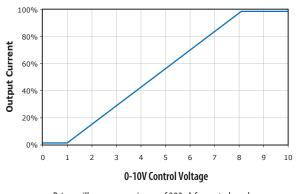


Note: Standard offering above, 13 alternate optical profiles available upon request. Contact Nemalux sales representative for further details. Minimum order quantities, additional costs and lead times may apply.

PHOTOMETRICS



DIMMING



• Driver will source a maximum of 200uA for control needs

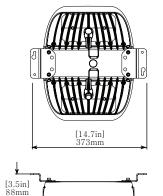
Controller must sink current from the 0-10V control leads





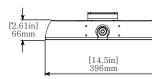
MOUNTING OPTIONS (Order Separately)

SURFACE MOUNT (MR-SM): 5.3 kg | 11.7 lbs

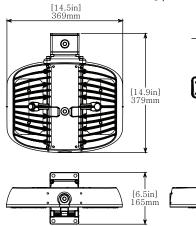


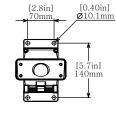
Ť

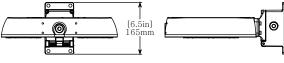
2 x Ø7mm [0.27in] THRU ALL [3.31in] 84mm ° Ť [13.64in] 346mm



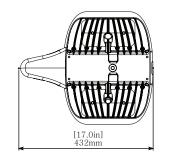
WALL MOUNT 2 (MR-WM2): 5.8 kg | 12.9 lbs

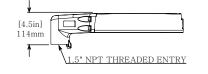


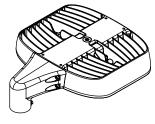


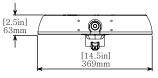


POLE MOUNT (MR-PM-GY): 5.64 kg | 12.4 lbs | EPA: 0.04 m² / 0.44 ft²









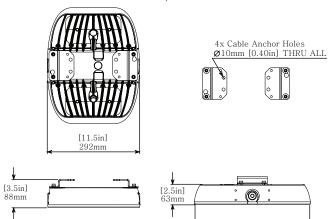
MADE IN CANADA

www.nemalux.com | sales@nemalux.com | Tel 403•242•7475 | Fax 403•243•6190 SUBJECT TO CHANGE WITHOUT NOTICE

SUSPENDED MOUNT (MR-SM): 5.3 kg | 11.7 lbs

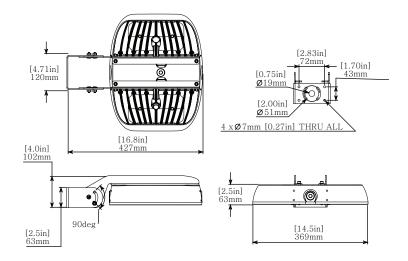
¥

Ť



[14.5in] 396mm

YOKE MOUNT (MR-YM): 6.2kg | 13.9lbs | EPA: 0.12 m² / 1.29 ft²

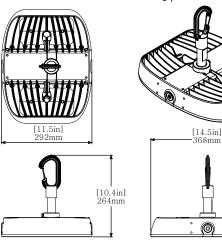




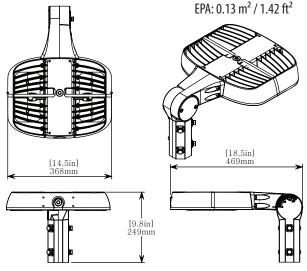
MR-HZ rev. C-02

MOUNTING OPTIONS (Order Separately)

HOOK PENDANT MOUNT (MR-HK-GY): 5.0 kg | 11.3 lbs

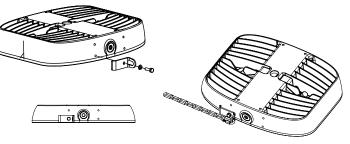


SLIP FITTER YOKE MOUNT (MR-SFY-GY): 6.55 kg | 14.7 lbs



Stepped to accept either 1.5" Trade size (1-13/16" [46mm] to 2" [50mm] 0D) & 2" Trade size (2-1/8" [53mm] to 2-7/16" [63mm])

SECONDARY SAFETY (MR-SK-##)

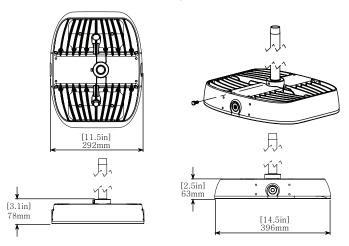


##represents the safety chain length in feet (i.e. 05=5', 10=10'). Secondary Safety Kit contains bracket, stainless steel chain (1/8 trade size), and two stainless steel oval threaded connecting links.

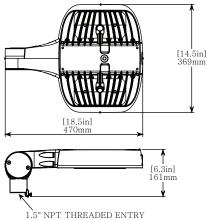
MADE IN CANADA

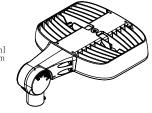
www.nemalux.com | sales@nemalux.com | Tel 403•242•7475 | Fax 403•243•6190 SUBJECT TO CHANGE WITHOUT NOTICE

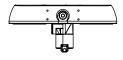
CONDUIT CONNECTION (MR-CC): 5.3 kg | 11.7 lbs



THREADED ADJUSTABLE POLE MOUNT (MR-SFY-1.5) : 6.0 kg \mid 13.9 lbs EPA: 0.13 m² / 1.42 ft²









ORDERING INFORMATION

PROJECT NAME	TYPE
PROJECT LOCATION	
COMMENT	DATE
PREPARED BY	

MODEL SELECTOR

Sample Number: MR6-50-WF-GY-HZ-AC

MODEL	COLOUR	OPTIC	FINISH	LOCATION	POWER
-	50 -	-	GY -	HZ -	
MR3 MR6 ⁶	50 - 50 - 5000K Special Order: 27 - 27 - 2700K ^{1,3} 30 - 3000K ^{1,3} 35 - 3500K ¹ 40 - 4000K ¹ 45 - 4500K ¹ 57 - 5700K ¹ 65 - 6500K ¹	 WF - Wide Beam (No optics) Special Order: T1F - IESNA Type 1¹ T2F - IESNA Type 2¹ T3F - IESNA Type 3¹ T4F - IESNA Type 4¹ T5F - IESNA Type 5¹ SF - Spot 18°¹ TF - Tight 32°¹ 	GY - Grey Custom finishes are available. Please contact for details. ¹	HZ - Hazardous Locations	AC - 120-277VAC HV - 347VAC
		MF - Medium 50° 1 OF - Oval 26° x 108° 1 PXF - Asymmetric 20° x 80° w/ 45° forward kick1 FNF - Asymmetric 90° x 22° w/ 45° forward kick1 2WF - Asymmetric 135° x 55° w/ 25° forward kick1 3WF - Asymmetric 155° x 55° w/ 30° forward kick1 W1F - Asymmetric 150° x 52° w/ 30° forward kick1 WF - Asymmetric 105° x 55° w/ 25° forward kick1 XWF - Asymmetric 135° x 170° w/ 75° forward kick1			

ACCESSORIES (Order Separately) Sample Number: MR-WM2-GY

ACCESSORY		FINISH	LOCATION
	-	GY -	HZ
	 Surface Mount^{2,3} Wall Mount 2³ Pole Mount³ Hook Pendant Mount Conduit Connection³ Yoke Mount² Slip Fitter Yoke Mount Threaded Adjustable Pole Mount Secondary Safety^{2,4} 	GY - Grey Custom finishes are available. Please contact for details. ¹	HZ - Hazardous Location⁵

DLC listed models chart:

DesignLights Cqnsortium (DLC) v5.1 Qualified LED Luminaire Listings					
Model No.	Category	General Application	Classification		
MR6-[50,CW]-WF-xx-yy-[AC,HV]-zz	Outdoor Luminaires	Mid Output	DLC Standard		

NOTES:

1. Minimum order quantities, additional costs and lead times may apply.

- 2. Surface mount & Yoke mount only available in stainless steel finish.
- 3. IDA Fixture Seal of Approval only applies to fixtures with a CCT of 3000K or less,
- and have fixed mounts aiming the fixture perpendicular to the ground. 4. ## represents the safety chain length in feet (i.e. 05=5', 10=10').
- Secondary safety kit contains bracket, stainless steel chain (1/8 trade size), and two stainless steel oval threaded connecting links.
- 5. HZ only applicable to slip fitter yoke mount (MR-SFY-GY-HZ).

6. See DLC listed models chart.

MADE IN CANADA

www.nemalux.com | sales@nemalux.com | Tel 403•242•7475 | Fax 403•243•6190 SUBJECT TO CHANGE WITHOUT NOTICE